Interoperable Smart Node

The Ki. Node is a smart device that can be installed on new and existing street lighting infrastructure throughout the city.

Each Ki. Node transforms the lamppost into a wireless communication point and connects to an interoperable ecosystem, creating a virtual flow of data within your smart city. This is possible via an internal antenna, enabling the Ki. Node to connect with other assets in the ecosystem, via NB-IoT, creating a two-way digital data flow.

Features

- ZHAGA socket (book18)
- Can control additional independent devices
- Enables individual remote management, ON / OFF / Dimming of streetlight lamps with Osram DEXAL / Philips SR control gear
- Specially designed and optimized for LPWA networks.
- Autonomous operation based on predefined schedules, light level sensor and adaptive lighting
- Adaptive lighting capabilities
- Bandwidth efficient with minimal communication requirements.
- Secure communication based on encryption keys.
- Electrical parameters monitoring (measured by control gear): V, W, A, Wh, PF, frequency
- Advanced data synchronization and notification mechanism
- Internal precision Real time clock (RTC) with backup
- Infrared interface for local configuration
- Integrated light level sensor
- Over The Air (OTA) firmware update
- Designed lifetime: 10+ years
- TALQv2 certified solution

Connect with Ki.

Plug-and-play upgrade for lamps compatible with Zhaga socket (book 18) with full lamp management and feedback functionality.

Control beyond street lighting

Fundamentally equipped to control streetlight dimming profiles and switching schedules, with an integrated photocell, the Ki.Node captures a plethora of other critical data, such as:

- **Energy consumption**
- **Burning hours**
- Voltage
- Column integrity
- Power outage warning
- Many more variables

The Ki. Node can also identify and communicate issues concerning the lamp, physical changes to the column or electrical anomalies, as well as operating as normal and logging activity even when disconnected from the communication network - so data is always captured.

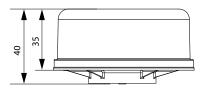
In the unlikely instance of a lost connection from the network, Ki. Nodes continue to control streetlights against the profiles assigned via the Ki. Smart City platform.

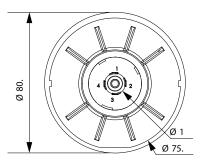
Technical Specification

Zhaga Node One- F6942 LampType Maximum lamp powe Depending on the lamp control gear Additional controlled devices Yes, independent controlled via relay Functions / Operation mode ON / OFF / Dimming 1%-100% (linear or logarithmic depending on control gear Dimming range settings) Control interface (IEC 62386)/ Philips SR 24 VDC (min 21.6 VDC- max 30 VDC) Power supply infrared Network interface NB-IoT / LTE-M LTE supported frequencies worldwide Internet protocol version Certifications IPv4/IPv6 CE, SR Signify Last gasp Firmware update IR (infrared) / OTA (over the air) GPS Not available Encrypted communication based on security keys (AES128-bit) Security Surge protection provided by control gear 128 events (daily / weekdays / weekends / fixed date / excep-Internal scheduling memory Measurement accuracy Depending on control gear specifications Average power consumption 0.5W/ 24V Maximum power consumption Precision RealTime Clock (RTC) 6W/ 24V peak power according to DiiA Yes, battery operated Battery operation time 10 years + Yes Real-time lamp operation 1x dry contact (for PIR sensor, photocell sensor, open door Digital input sensor etc.) Festive lighting or another occasional consumer (if it is a Bus device) Tilt sensor Optional (configurable threshold for tilt & roll) Light sensor Integrated. Configurable threshold. Ingress protection IP66 (IEC 60529) IK09 (IEC 62262) Impact protection -25°C to +70°C Operating temperature range $80 \pm 5 g$ Dimensions (diameter x height) 80 x 40 mm Zhaga (book 18) • RED Directive: LVD Directive & protection of health (EN IEC 62368-1, EN IEC 62479), EMC Directive (ETSI EN 301 489-1, Compliant standards ETSI EN 301 489-52), Efficient use of radio spectrum (ETSI EN 301 908-1, ETSI EN 301 908-13, ETSI EN 303 413) • RoHS



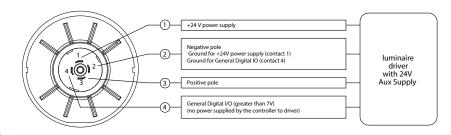
ZHAGA





ELECTRICAL CONNECTIONS:

Directive • Environmental Testing: EN 60068-2-1, EN 60068-2-2



Please contact our sales office for further details



Lucy Zodion Ltd, Station Road, Sowerby Bridge, HX6 3AF, United Kingdom Tel +44 (0)1422 317337 Fax +44 (0)1422 836717 www.lucyzodion.com/kicommunity/ www.ki.community



